Eberhard Schneider, Klaus Thoma THE ERNST-MACH-INSTITUT: PRESENT FIELDS OF RESEARCH CONTINUATION OF MACH'S SHOCK WAVE INVESTIGATIONS

The present research program of the Ernst-Mach-Institut is presented. The Institute is one of 58 institutes of the Fraunhofer-Gesellschaft, all of which are working in fields of applied research. It was founded in 1959 by Hubert Schardin, a famous physicist working in fluid dynamics and ballistics. The institute's name was chosen in honour of the great achievements and merits in physics of Ernst Mach, especially in the fields of shock waves in air and high speed photography. It is presented how these topics have been further investigated for many years. Shock wave studies have also been extended for solid materials by means of special acceleration techniques. The main tools for this purpose are a variety of light gas guns - their operation principle is explained - forming a unique research facility in Europe. Respective masses of milligrams up to many kilograms can be accelerated from m/s up to 10 km/s. The main applications for this technology are the following: Experimental space debris simulation for spacecraft protection; Simulation of natural high-speed impact phenomena; Ballistic missile defence tests; Terminal ballistic research. Other fields of work at the institute are the following: Dynamic material testing at very high deformation rates; Detonics; Development of high-speed visualization and testing equipment; Development of numerical simulation methods and material models; Security research. A fundamental working principle of the institute is doing both numerical and experimental studies in combination, whenever possible.



SCHNEIDER, Eberhard a Klaus THOMA. The Ernst-Mach-Institut: Present Fields of Research Continuation of Mach's Shock Wave Investigations. In: DUB, Petr a Jana MUSILOVÁ. *Ernst Mach – Fyzika – Filosofie – Vzdělávání*. 1. vyd. Brno: Masarykova univerzita, 2010, s. 130–145. ISBN 978-80-210-4808-9. DOI: 10.5817/CZ.MUNI.M210-4808-2011-130.

The Ernst-Mach-Institut: Present Fields of Research Continuation of Mach's Shock Wave Investigations

Eberhard Schneider, Klaus Thoma

The Institute - Founding, Funding, and Organisation

The Ernst-Mach-Institut (Fraunhofer-Institut für Kurzzeitdynamik, EMI) was founded in the year 1959 by Hubert Schardin as one of the early few institutes of the Fraunhofer-Gesellschaft. Schardin was well known for his aerodynamic and ballistics investigations. The institute was given its name in honor of Ernst Mach.

The Fraunhofer-Gesellschaft had started to work in various fields of applied research, funded by the German federal and state governments, as well as by industrial companies. At present, the Fraunhofer-Gesellschaft runs 56 applied research institutes distributed all over Germany (see Fig. 1), with an annual budget of 1.3 billion \in . Individual institutes cooperate in so-called Fraunhofer Alliances (see Fig. 2).



Figure 1: Local distribution of Fraunhofer Institutes.

DOI: 10.5817/CZ.MUNI.M210-4808-2011-130

The Ernst-Mach-Institut (EMI) has presently a staff of about 240 employees, with 60 scientists and 180 technical and administrative personnel. The annual budget in 2007 was about 18 million \in .

Ernst Mach - Continuation of his Shock Wave Investigations

As presented in Fig. 3, the mathematical, scientific, and philosophical (positivism) interests of Ernst Mach were numerous and interdisciplinary.

One of his great merits was the investigation and first visualization of shock waves in air. As a prominent example, Fig. 4 shows a Schlieren photo of a hypervelocity projectile with a head wave. Mach applied fast optical methods like discharge flashes of simple capacitors (e.g. Leidener Flasche) to photograph such events [1]. His major contributions to gas dynamics are summarized in this figure. Since then, terms like Mach Wave, Mach Number, Mach Reflection etc. have been well known.

Numerous original materials of Ernst Mach like photo plates, notebooks, and letters have been in the possession of the Ernst-Mach-Institut. As an example, Fig. 5 shows a letter of Albert Einstein to Mach. For conservation reasons, all these documents were handed over to the Deutsche Museum, München, in the year 1997.

At the institute, shock wave investigations initiated by Mach have been continued for many years studying shock wave propagation and reflection under numerous geometric conditions. Fig. 6 shows a shock wave at a slope with well developed reflected wave and Mach stem. Many studies have been performed in order to simulate shock wave behavior

Fraunhofer Alliances

Alliances Information and Communication Technology Life Sciences Materials and Components Microelectronics Production Surface Technology and Photonics Defense and Security

Figure 2: Work areas of Fraunhofer Alliances.

during all kinds of explosions including nuclear events. Schlieren-, Color-Schlieren- and Interferometer-Techniques have been applied for recording [2]. Figs. 7 and 8 show wave patterns recorded by means of a Mach-Zehnder-Interferometer. Fig. 9 shows a Schlieren record of a wave passing a vertical wall in front of a building. The result of a numerical simulation of this process has been superposed in colors [3].

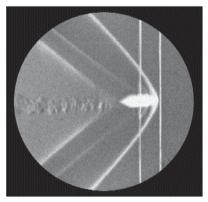
| International Activity | |
|------------------------|--|
| | |

Ernst Mach 1838-1916 Physicist and Philosopher

| | | | ~ | |
|------|----|------|-----|-------|
| Acad | em | IC (| 21 | reer: |
| | | | ~~~ | |

| 1864-1866 | Professor of Mathematics at the University of Graz |
|-----------|---|
| 1866-1867 | Professor of Physics at the University of Graz (Austria) |
| 1867-1895 | Professor of Experimental Physics at the University of Prague |
| 1872 | Dean of the Philosophic Faculty |
| 1879 | Chancellor of the University of Prague |
| 1895-1901 | Professor of Philosophy at the University of Vienna |

Figure 3: The variety of Mach's interests and academic activities.



Schlieren picture, Ernst Mach, 1888

Ernst Mach's Contributions to the Field of Gas Dynamics

- Development and application of photographic methods to visualize ballistic events and fluid dynamic processes in gases
- Photographic recording of flying projectiles, shock waves, gas jets, ...
- Exploration of the headwave created by a projectile travelling with supersonic speed
- First analysis of shock waves in air and their irregular reflections
- Photographic recording of ballistic events in Meppen (1889)

Figure 4: One of the first Schlieren photographic records of a shock wave in air.

Zürich. 25. 11. 13

How prehater How Kollege!

Dieser Tage broken the north L maine anone thated with Rabert 2013 and Grand String establishing the mark mount dialors of the farfasting generation set. Nicholse Ishe bir der Vernerden set. Nicholse Ishe der Verner fractionen soll sich bir der Vernerden Schladen hlem an der Somme geknissent werde gelegte functionentele Humahand, von der Stegenweiche Kumahand, war der Stegenweiche Kumahand, war der Stegenweiche Kumahand, war der Stegenweiche Kumahand, wird der Begenweichen versichte land der Begenweichen versichte land der Begenweichen versichte samt Schussersfeld verdereret werdelichen gehalt:

Detruction of the contract of

glang unde Beatrikigung, Danne as ergelt wich mit Nomendegleist-dass der Trägheist im eine Kott Wechselsenvichenng der Köghe allem Hasse Alexelgungsen gung von Chine Base Alexelgungsen gunn, Keneton' schen Einen - Korserch,

schen since the sequence in deesen "Since out to be and take to der taleit. "Is hat sah former folgendes ergeben:

5

17 These hermigt as an one trais Regelschall I, as explort wath der Theorie an om der •×

eingeschlossenen Kinper same Beachten mysedet kaft 2) Rotiert des Schule I dem eine durch


2) The test is the theody of how once decord chen Mattelynambel galande the desi (allater ynn tysten der Tiestenden (test augsten), von erhelt im Timmen der Scheide geter Carrolas - Feld, d. & Vall Timmenelt - Bendels mind (mit finnen aller des geförennen der

Alun "geochine dighed) - Again To int min save gross trends, Thuese dies in Hecken yn Kolman, geomet geochie Karthe Denartos mar action innenes bistatist myseedit it to bie and

fortryt escherienen men. Met goaste Hocharchteng griest Un heuliste

the damps Three buylish firm

Figure 5: Copy of an original letter of A. Einstein to E. Mach.






Figure 6: Shock wave reflection with Mach stem.

Figure 7: Color Schlieren interferogram of a shock wave behind an aperture.



Figure 8: Color Schlieren interferogram of shock wave diffraction at a sharp edge.




Figure 9: Air shock passing a vertical wall (experimental and numerical simulation).

Shock Waves in Solid Matter

Shock wave investigations have also been extended to the study of shock effects in solid matter.

There are essentially two possibilities to produce shock waves in solids:

- Detonation of explosives
- Impact of hypervelocity particles or projectiles

Both methods have been applied at the EMI.

Concerning the impact method, it may be necessary to explain the operation principle [4] of light gas guns (see Fig. 10): A given mass of gun propellant is initiated in a powder chamber. The propellant drives a polyethylene piston which compresses the given mass of a light gas (He or H₂) within a so-called pump tube up to several thousand bar. At a pre-determined terminal pressure, a steel diaphragm at the end of the pump tube opens and the highly compressed and heated gas can expand into a launch tube where a projectile, housed in a sabot of polycarbonate is accelerated. Velocities up to 10 km.s⁻¹ and even higher can be achieved depending on the projectile mass [5]. The effectiveness of this method is based on the high expansion velocity a gas with low molecular weight will achieve at a given total energy.

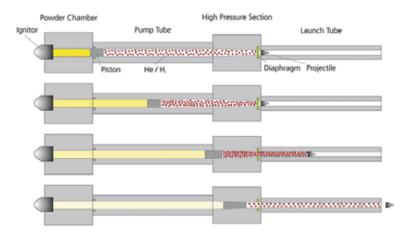
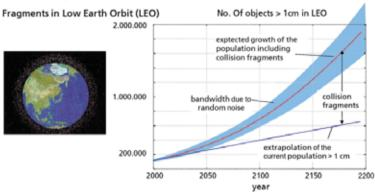
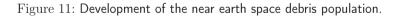


Figure 10: Operation principle of a light gas gun.



The Threat Space Debris



Experimental Space Debris Simulation for Spacecraft Protection

Space debris impact has become a serious hazard for space flight, which is orders of magnitude higher than the natural micrometeoroid hazard. As shown in Fig. 11, the debris

The protection concept "Whipple Shield" Spaced Target





Figure 12: Demonstration of the "Whipple" shielding principle.

Protection of Space Craft

Columbus Module of ESA

Research in Protection against Space Debris and Micrometeorites at EMI



 $\label{eq:Figure 13: Columbus Module attached to the International Space Station ISS (artist's view).$

population is exponentially growing due to increasing numbers of spacecraft launches and in-space collision and fragmentation processes. There exist already special orbits which are contaminated to such an extent that spacecraft (shuttles, ISS) have to fly escape maneuvres. Possible spacecrafts, especially manned spacecrafts, are protected nowadays by shield systems. Essentially, these protection systems take advantage of the so-called Whipple principle which is demonstrated by means of a laboratory impact experiment (Fig. 12). A hypervelocity particle hits a thin front plate and perforates it. Due to a strong shock wave produced during this process, the incoming particle will be finely fragmented, respectively vaporized. The fragment/vapor cloud behind the front plate can propagate and expand due to a certain spacing between front plate (shield) and spacecraft wall. Thus, the energy capturing is spread over a large area of the spacecraft wall and the fragment/vapor cloud cannot perforate it any more. This principle has also been applied for the Columbus module of the ESA (Fig. 13) [6].

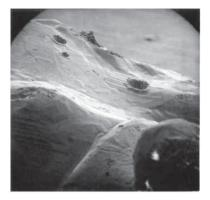


Figure 14: Microcraters on a lunar Fe-Ni sample from the Apollo 16 mission.



Figure 15: Microcrater on a lunar glass sample from the Apollo 16 mission.

Simulation of Natural Impact Phenomena

Fig. 14 shows a Fe-Ni particle found in lunar dust of an Apollo 16 sample, which was exposed at the lunar surface for geologic times and therefore displays small meteorite impact craters. Fig. 15 shows a similar impact in a lunar glass sample, also found in Apollo 16 dust. The crater cross section of Fig. 16 demonstrates how well such phenomena can be simulated in the laboratory. Notice the typical hypervelocity crater rim and the molten material inside the crater interior. It also displays a shock wave reflection effect at the bottom of the Al target (spallation).

Another prominent shock wave structure is shown in Fig. 17. It is a so-called shatter cone coming from the Steinheimer Becken. Such structures are predominantly found in limestone and sandstone layers of terrestrial impact craters. Also these structures could be nicely simulated in the hypervelocity laboratory. Fig. 18 shows such a laboratory shatter cone made by impacting a 1.5 mm diameter Fe sphere at about 4 km.s^{-1} into a limestone target. Impact craters on a terrestrial scale (see Fig. 19) are simulated applying numerical methods (Fig. 20) [7].

Projectile: Al-sphere, diameter 10 mm, velocity 7 km/s Target: Al




Figure 16: Demonstration of an experimental hypervelocity impact in metal.



Figure 17: Natural "shatter cone" coming from the Steinheimer Becken, Germany.



Figure 18: Experimental impact induced shatter cone in a limestone target.



 $\label{eq:Figure 19: Barringer Crater near} Figure 19: \mbox{Barringer Crater near} Flagstaff, Arizona.$



Figure 20: Numerical simulation of a large scale impact.

Ballistic Missile Defense Tests and Terminal Ballistic Research

An important method of defending against ballistic missiles (TBM) is to fire interceptor vehicles which hit and destroy missile warheads (direct hit). Fig. 21 demonstrates a model scale impact of an interceptor projectile into a model warhead experimentally and numerically. By means of such experiments and numerical simulations, destroy mechanisms, e.g. in this case the amount of disabled sub-munitions can be studied quantitatively [e.g. 8].

Fig. 22 summarizes extensive experimental work which has been performed at the institute in the field of armor protection against ballistic threats [9].


Dynamic Material Testing, Modeling, and Numerical Simulation [10]

Dynamic material testing up to highest strain rates is performed by means of methods and devices indicated in Fig. 23. Especially Taylor and planar impact test methods are applied to gain dynamic material parameters during extremely fast deformations. Fig. 24 shows that multi-scale material behavior within atomic/molecular dimensions up to macroscopic mechanical properties results in respectively different material models.

Ballistic Missile Defense

Investigation of the Direct Hit Situation at EMI

- Direct hit experiments in model scale (M=1:5)
- Simulation of the direct hit situation in model and full scale (M=1:5, 1:1, ...)
- Simulation of fragmentation WH's



Simulation of a direct hit

Figure 21: TBM defense: Impact of a model interceptor into a model warhead.

Protection against ballistic threats

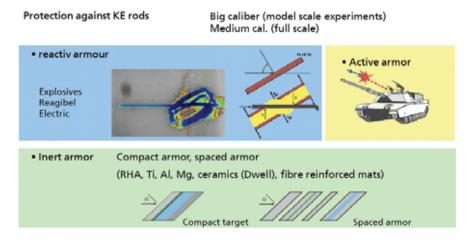



Figure 22: Protection of armor against rod projectiles.

Dynamic material testing: Experimental facilities



Servo-hydraulic machine for lower strain rates



Drop-weight-test for intermediate strain rates



Mod. Taylor-impact-test Planar-plate-impact-test for highest strain rates

Figure 23: Dynamic material testing: Testing machines and methods.

MAVO Multiscale Material Modelling (MMM-Tools)

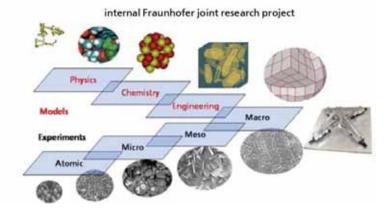


Figure 24: Multi-scale material modeling.

Numerical simulation codes applied at EMI are presented in Fig. 25. Depending on respective physical events commercial and in-house developed codes (e.g. "Sophia") are applied. Fig. 26 shows a prominent example of excellent correspondence between experiment and numerical simulation. It is a hypervelocity impact of fragments into an arrangement of canisters, as they could be considered as sub-munitions of a rocket warhead. The upper picture series shows a numerical simulation result of the lower flash X-ray photo sequence of the impact process.

Numerical Simulation at Fraunhofer EMI

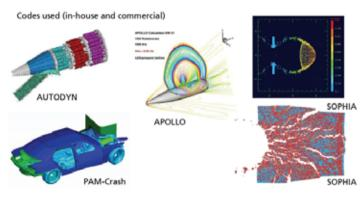


Figure 25: Numerical simulation tools available at EMI.

Ballistic Missile Defense

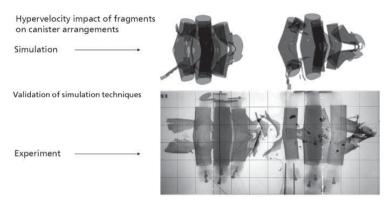


Figure 26: TBM defense: fragment impact into submunition vessels.

Development of Special Test Equipment and Security Research

In-house development of testing and measurement devices, generally not commercially available, constitutes another important field of work of the Institute.


Some recent examples:

142

- A recording system consisting of a multi-flash-X-ray channel system allows a 3-D observation of physical processes outside and inside structures under extreme loading and deformation/fragmentation conditions by means of flash-X-ray cinetomography (Fig. 27) [11].
- A so-called "g-Rec" high-acceleration recording system has been developed to measure extreme deceleration levels, e.g. within projectiles during penetration processes, at high time resolution up to 80 000 g.
- A special water tank system has been developed and equipped with recording devices to study supercavitation phenomena at high time resolution. For example, Fig. 28 shows the record sequence of a supercavitation projectile.

The field of security research at EMI has been recently promoted and extended due to considerable activities of the "Fraunhofer Defense and Security Alliance", responding to strong emphasis and impulses from German and European government institutions. Among various other topics, building security, traffic, terrorism threats, catastrophes etc. belong to the broad spectrum of up-to-date security science and technology.

Long-term research projects at EMI in the fields of ammunition storage (e.g. ESQRA = Explosives Safety Quantitative Risk Assessment) [12], studies of detonation processes, shock wave and pressure propagation, provide an ideal data base to join new research programs in this important field of work.



Flash X-ray tomography

Figure 27: Arrangement for flash X-ray cine-tomographic methods.




Image Sequence of Supercavitation Projectile

Figure 28: Supercavitation record of a fast projectile in water.

Conclusion

Present activities of the Ernst-Mach-Institut, Freiburg, Germany, have been presented. The Institute's research activities go back to and are based on early investigations of shock wave processes by Ernst Mach. They have been continued and extended. Various other fields of work, e.g. in impact physics, material testing and modeling, security research and others, have developed in the course of the institute's history.

The heritage of Ernst Mach consisting of many original photos, correspondence, notes, drawings etc. had been collected and taken care of by the institute for many years, and for reasons of preservation and maintenance has been transferred to the Deutsche Museum, München, in the year 1997.

References

144

- E. Mach, P. Salcher: Photographische Fixierung der durch Projektile in der Luft eingeleiteten Vorgänge. In: *Sitzungsbericht, Akad. d. Wiss. Wien* 95 (1887), 1887, 764–780.
- [2] P. Neuwald, H. Reichenbach: A New Colour Schlieren Setup. EMI Report E 27/93, Ernst-Mach-Institut, Freiburg, Germany, 1993.
- [3] D. L. Rice, P. Neuwald: A Study of Blast Wall Effectiveness Using Small Scale Experiments and Hydrocodes Simulations. In: *Proc. Ninth Int. Symp. on the Interaction of the Effects of Munitions with Structures*, Berlin Straussberg, Germany, 1999, 87–94.
- [4] W. D. Crozier, W. Hume: High Velocity Light Gas Gun. J. Appl. Phys. 28 (1957), 892–894.
- [5] A. J. Stilp: Review of Modern Hypervelocity Impact Facilities. Int. J. Impact Engng. 5 (1987), 613–621.
- [6] E. Schneider, A. J. Stilp, R. Boreo, M. Lambert: Micrometeorite and Space Debris Simulation for Columbus Hull Components. *Int. J. Impact Engng.* 10 (1990), 499– 508.
- [7] K. Thoma, U. Hornemann, M. Sauer, E. Schneider: (2005): Shock Waves Phenomenology, Experimental, and Numerical Simulation. *Meteoritics and Planetary Science* 40 (2005), 9/10, 1283–1298.
- [8] M. Held: Aimable Fragmenting Warheads. In: Proc. 13th Int. Ball. Symp., 1–3 June 1992, Stockholm, Sweden, 1992, Vol. II, 539–548.

- [9] V. Hohler, A. J. Stilp: Long-Rod Penetration Mechanics. In: High Velocity Impact Dynamics (Ed.: J. A. Zukas). John Wiley & Sons, Inc., 1990, 321–404.
- [10] S. Hiermaier: Structures under Crash and Impact. Springer Science + Business Media, New York 2008.
- [11] P. Helberg, S. Nau, K. Thoma: High-Speed Three-Dimensional Tomographic Imaging of Fragments and Precise Statistics from an Automated Analysis. In: *Proc.* 23rd Int. Ball. Symp., 12–20 April 2007, Tarragona, Spain, 2007, 1107–1114.
- [12] F. Schäfer et al.: Vorlaufforschungsprojekte zur zivilen Sicherheitsforschung Schutz, Gefahrenstoffdetektion, Systemarchitektur. EMI Report I-80/08, Ernst-Mach-Institut, Freiburg, Germany, 2007.